

kitchenbook

Con	te	nts

Shaker	0	
Mornington Shaker	04	
Mornington Beaded	10	
Mornington Outline	16	
Crathorne	18	
Crathorne Outline	24	
Clarendon	26	
Hunton	34	
Hunton Outline	44	
Fitzroy	46	
Milbourne	52	
Belsay	56	
Belsay Smooth	62	
Stanhope	66	
188		

Modern
Remo
Porter
Porter Outline
Alpina
Unity
Stanhope
Glazed Doors
Shaker door collection
Modern door collection
Painted colour palette
Outline

70 80

90

94

98

110

112

114

116

120 124

Finishing Tou	ches
Storage	128
Waste & Recycling	135
Handles	136
Handleless trims	138
Lighting	139
Worksurfaces	140
Sinks	142
Taps	144

kitchenbook

Your kitchen is the real heart of your home - a place to gather, create great food and share good times.

This is why creating your perfect space matters so much: so you have a lasting look that reflects your personal tastes, a layout that works for you, and all of the conveniences and space-saving features that will make every day in your kitchen a delight.

Let this brochure ignite your imagination and inspire you with new possibilities and ideas to design the kitchen of your dreams.



PAINT-TO-ORDER COLOURS Wherever you see our painted colours symbol, your kitchen

symbol, your kitchen can be painted in your choice of 35 shades.

See our full colour palette on page 120.



OUTLINETFA unique, bespokeFointegrated handlecollection full ofcharacter and charm.w

OUTLINE

See the full collection

on page 124.

See more information on page 138.

Shown above: Crathorne Outline in Taupe Grey Shown on cover: Hunton in Taupe Grey & Graphite



TRUE HANDLELESS For a unique, seamless look opt for a 'true handleless' kitchen with a stylish rail trim.



MADE-TO-MEASURE

This symbol highlights that a range is madeto-measure.

The whole kitchen will be made to fit your space and requirements.



BESPOKE SIZES Indicates that the door family is also available in bespoke sizes.

Any tricky little spaces you have can be overcome using bespoke elements.



Shaker

A classic Shaker kitchen will work beautifully in your home, whether it's small or large, city or country, period or modern. Handsome proportions, careful attention to detail and a hint of nostalgia all add to the timeless appeal of these style favourites. Built to last – and designed for lasting good looks, too.

Mornington Shaker

-

-

This exquisite ash-textured kitchen is Shaker in its purest form. Clean lines and a unified Hartforth Blue colour scheme meet in a U-shaped layout designed for an easy, efficient workflow. A floor-to-ceiling appliance bank breaks up an otherwise simple design to house an ultra-modern combination of appliances – all highlighting Mornington Shaker's fabulous versatility.

Doors: Mornington Shaker Hartforth Blue Worksurface: Strata Quartz Marbled Grey Handles: Claremont Antique Bronze Bar Handle (H1103.160.BR) & Knob Handle (K1106.30.BR)



Mornington Shaker



Recommended storage



Kesseböhmer 150mm Base Pull-out (KBP150CH) Perfect to store herbs, spices and oils.





Doors: Mornington Shaker Ives Blue & Inkwell Worksurface: Strata Quartz Strata Statuario Handles: Heworth Bright Nickel Knob (K1119.30.BN)

-

-

100

100

63

Mornington Beaded

10.00

Enjoy classic Shaker styling with an extra level of detail thanks to an elegant quarter-round bead. Extend the traditional appeal with Aged Brass handles, Herringbone flooring and feature glazed doors, while a calming combination of Porcelain and Stone **provides** a perfect canva**s** to experiment with bolder colours.

Doors: Mornington Beaded Pimento, Stone & Porcelain Worksurfaces: Strata Quartz Pietra Auburn & Strata Quartz Pietra Taupe Handles: Harton Aged Brass Cup Handle (H1146.105.AGB), Harton Aged Brass Bow Handle (H1147.205.AGB) & Harton Aged Brass Knob Handle (K1118.31.AGB)

TII

0 0

Mornington Beaded





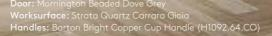


DUST GREY HARTFORTH BLUE





An elegant quarter round bead offers an extra level of detail



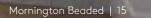
for a

EA.

COFFEE

-

0.44.00



-

-

Mornington Outline

Blend both the modern and traditional aesthetic perfectly by pairing the simple style of Mornington Shaker or Mornington Beaded with a distinctive Outline Edge integrated handle.



Mornington Beaded Outline Edge, Frontal: Regents Green, Backplate: Washed Oak



Mornington Shaker Outline Edge, Frontal: Storm Blue, Backplate: Aged Brass



Mornington Beaded Outline Edge, Frontal: Porcelain, Backplate: Bright Copper



Crathorne

A contemporary twist on the traditional Shaker style. Featuring an elegant narrow frame design, and a distinctive ash grain texture, Crathorne lends itself perfectly to both classic and contemporary kitchen looks.

Doors: Crathorne Regents Green Worksurface: Strata Quartz Nera Astratto Handles: Claremont Antique Bronze Effect D-Handle (H1103.160.BR) & Claremont Antique Bronze Effect Knob (K1106.30.BR)



- 40

- 40

.....

-



Doors: Crathorne Porcelain | Worksurface: Strata Quartz Nera Astratto

Handles: Hexham Aged Brass T-Bar (H1167.75.AGB) & Hexham Aged Brass D-Handle (H1166.160.AGB)

Crathorne

Crathorne can be paired with any of the handles from our collection, combined with an eye-catching handleless trim to create a super sleek look, or customised with an integrated handle as part of our unique Outline collection.





Achieve a sophisticated feel to your design through the striking combination of Crathorne's distinctive woodgrain finish and an Outline Edge integrated handle.



OUTLINE To explore the full Outline collection see page 124



Crathorne Outline

Personalise the Crathorne range even further with the wide variety of integrated Outline handle options. Not to mention the diverse range of backplate options to choose from.



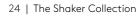
Crathorne Outline Edge, Frontal: Graphite, Backplate: Antique Bronze



Crathorne Outline Edge, Frontal: Regiment, Backplate: Brused Brass



Crathorne Outline Edge, Frontal: Storm Blue, Backplate: Walnut







-

2 1 TH



Doors: Shaker shown in Clarendon Dove Grey & Regiment | Worksurface: Caesarstone Quartz Primordia

Clarendon

This statement kitchen makes the most of the generous space available, with an inspiring island centrepiece, beautiful pantry unit and a feature appliance bank, all designed to make a lasting impression. A soft, refined colour palette, combined with elegant features brings the traditional design of Clarendon right up-to-date.



PORCELAIN Shaker Only



An Ovolo bead offers a distinctive yet refined door detailing



額

4

Doors: Clarendon Beaded shown in Malbec Worksurface: Strata Quartz Ferro Corchia Handles: Arden Antique Bronze Fluted T-Bar (H1184.704.96.BR), Fluted Bar (H1183.160497.BR) & Fluted Knob (K1138.30490.BR)

ALC THE

1 Contraction

52

1 1 Is.



Hunton


Hunton – a classic Shaker beautifully styled for the twenty-first century. Whether you are looking for an elegant, classic setting or a sleek, modern kitchen, Hunton's sophisticated design and smooth-painted finish lends itself to any environment. 12

In the second

 ALC: NOT THE OWNER OF THE

Doors: Hartforth Blue & Porcelain Worksurface: Strata Quartz Absolute Marbled White Handles: Knurled Aged Brass Bar Handles (H1126257B386AGB) & Knob Handles (K1111.20B384AGB)





Doors: Hunton Putty | Worksurface: Dekton Kira

Hunton

Typically considered a classic Shaker style, Hunton is a flexible range that can effortlessly serve in a modern kitchen setting. For a contemporary take, consider pairing the smooth-finish shaker with statement features such as fluted glazed cabinets and open shelving.





(dillo) Doors: Hunton Majestic Teal & Dove Grey Worksurfaces: Dekton Trance Handles: Harton Bright Nickel Knob (K1118.31.BN) & Bar (H1147.205.BN)







Hunton Outline

Hunton's unassuming, one-piece design can take on a whole new look with an Outline Edge integrated handle. Choose from a variety of backplate finishes to offer a stylish, contemporary take on this modern Shaker.



Hunton Outline Edge, Frontal: Cadet, Backplate: Washed Oak



Hunton Outline Edge, Frontal: Silver Grey, Backplate: Antique Bronze



Hunton Outline Edge, Frontal: Copse Green, Backplate: Aged Brass



Hunton Outline | 45

Fitzroy

Featuring a smooth-painted finish and classic proportions, Fitzroy is a versatile range that can suit a variety of kitchen designs. Consider pairing this modern Shaker with Antique Bronze hardware for a traditional look or opt for an integrated Outline handle for a more contemporary feel.

165

100

160

.

Doors: Fitzroy Copse Green Worksurfaces: Strata Quartz Calacatta Gold Handles: Claremont Antique Bronze Cup Handle (H1105.64.BR) & Knob (K1106.30.BR)



0

88164

-

......

10

1000



Doors: Fitzroy Dove Grey & Graphite | Worksurface: Strata Quartz Balfron Concrete Polished

Fitzroy

Doors and quartz worktops from both ends of the ultrafashionable grey spectrum bring this classic kitchen right up-to-date. Finishing details, such as the framed end-panels, a handy timber butcher's block, open shelving, ornate tiling and a knotty wooden floor complete the aesthetic here.





Create a refined and understated look by combining Fitzroy with an Outline Portal or Outline Edge integrated handle.



OUTLINE To explore the full Outline collection see page 124



Milbourne

It's not hard to see why Milbourne is one of our most popular Shaker designs. It's chunky frame, timeless styling and subtly textured finish bring a hint of tradition into this otherwise thoroughly modern kitchen. Create your own look by dressing Milbourne up or down with finishing touches and decorative details.

Doors: Milbourne Hartforth Blue Worksurface: Strata Quartz White Venato Handles: Linton T-Bar Handle (H1120.60.CH) & Bar Handle (H1120.160.CH)



静 🏢

12

- 112

10000

-



Doors: Milbourne Dust Grey & Dove Grey | Worksurfaces: Strata Quartz Calacatta Silver

Milbourne

The subtle woodgrain finish of Milbourne creates the perfect base for this classic kitchen. Pairing duo-tones, Dove Grey and Dust Grey, for further depth in a sophisticated design; complimented by a delicately silver veined worksurface.



Belsay

This simple and affordable woodgrain Shaker comes with a few subtle but distinctive twists: a slightly narrower frame, deeply grooved joints, and a bevelled central panel.

DI

CONTRACTOR NO.

10

14

9

Doors: Belsay Dove Grey & Graphite **Worksurface:** Strata Quartz Strata Carrara Gioia **Handles:** Claremont Industrial Matt Black Knob (K1106.30.MB)




Doors: Belsay Reed Green Worksurface: Strata Quartz Pietra Cloud Handles: Didsbury Knob Stainless Steel (K1120.33.SS)

133

Belsay

101

A more contemporary take on a classic look, Belsay works beautifully in any context. Available in three soft neutrals, as well as a striking graphite, a deep blue, plus an on-trend green; Belsay is the perfect canvas for getting creative with splashbacks, tiles, flooring and other design elements.



PORCELAIN

REED GREEN





GRAPHITE



INDIGO








painted finish in the contemporary, narrow-frame style of the Belsay door range. For those looking for a sleek finish, Belsay Smooth is the perfect alternative in a modern kitchen setting.



Belsay Smooth

Showcased in Cashmere, this smooth Shaker door acts as the perfect foundation for an elegant, classic kitchen; paving the way for complementary, eye-catching features such as satin brass handles and a signature marble-look worksurface.



PORCELAIN

REED GREEN

INDIGO



Stanhope Classic Collection

With a total of four classic door styles across a variety of matt, super matt and woodgrain effect finishes, this versatile range offers an individual aesthetic, whether that be the simple painted styling of Bolam or the more decorative appearance of Langley.

DOOR STYLES

BOLAM	LANGLEY	RENWIC	CK BRA	AMPTON	
NEUTRA	ALS				
		SUPER MATT			
PORCELAIN	DOVE GREY	CASHMERE	TAUPE GREY	PEBBLE	-
GREYS					
	SUPER MATT	SUPER MATT			
STONE GREY	DUST GREY	GRAPHITE	MATT BLACK		
GREENS	5	BLUES			
GREENS		BLUES super matt		SUPER MATT	
GREENS sage	THORPE GREEN	SUPER	COLONIAL BLUE	SUPER MATT	
	THORPE	SUPER MATT BLUE			
SAGE	THORPE	SUPER MATT BLUE			
SAGE	THORPE	SUPER MATT BLUE			
SAGE GLOSS WHITE	THORPE GREEN	BLUE CANVAS	BLUE	INDIGO	
SAGE GLOSS WHITE	THORPE GREEN	BLUE CANVAS	BLUE	INDIGO	



Modern

Our stunning collection of contemporary kitchens includes cutting-edge design elements, sleek lines, slab doors and stylish hues. For a unique, seamless design that is as practical as it is beautiful, opt for a true handleless kitchen with a rail. Get creative with your colours, materials and finishes – and create a look that is unique to you.





With its streamlined European influences and painted finish, our ever-popular Remo range brings you instant, unfussy sophistication. Integrated j-pull handles offer uninterrupted lines, easy opening and effortless cleaning. The overall effect is pure and simple. Choose to keep the look minimalist, or add bold touches of your own interior style.

Remo

Remo's simplicity provides a great canvas with which to explore different colour palettes and textures whilst the added availability of bespoke feature handle options makes Remo perfect for those searching for a sleek, individual look.





Remo offers a 'stop' handle feature that is as distinctive as it is functional.



Doors: Remo Matt Cadet & Matt Porcelain | Worksurface: Strata Quartz Kemble Concrete



Doors: Remo Matt Regents Green & Matt Carbon Worksurface: Dekton Laurent





Porter

Simple slab doors, generous versatility and timeless appeal make Porter one of our best-selling ranges. A strong choice for a seriously modern kitchen, it is equally stunning when combined with a handle from our collection or a statement handleless trim. Mix and match Porter's painted colours and finishes for a really distinctive look.

Doors: Porter Matt Hartforth Blue & Matt Dove Grey with Unity Brown Orleans Oak Worksurface: Strata Quartz Calacatta Silver Handles: Lloyd Hartforth Blue D-Handle (H1156.160.HB), Knob (K1124.25.HB) & Dove Grey D-Handle (H1156.60.DV)



.....



Doors: Porter Gloss White | Worksurfaces: Strata Quartz Morning Frost & Corian Solid Surface Domino Terrazzo splashback

Handles: Soho Matt White Trim Handles (H1131.90.MW)

Porter

Porter's flexibility allows it to be styled as a single colour-way for a really seamless effect, or mixed with complementing colours and finishes to create your own uniquely personalised look. Shown here in endearing Gloss White with matching white trim handles, the sleek style is emboldened by striking worksurfaces and splashbacks.



HARTFORTH BLUE MATT





For Handleless Trim options see page 138





Doors: Porter Handleless Matt Hartforth Blue & Gloss Porcelain Worksurfaces: Strata Quartz Elegant Cream Handleless trim: Brushed Copper



10

For Handleless Trim options see page 138

Porter Outline

Offering the perfect canvas to unleash minimalist styling, Porter is available with a choice of Portal, Edge, Channel and Extended Channel Outline integrated handles, so you can create a timeless, contemporary space, that is perfect for any home.



Porter Outline Portal, Frontal: Olive, Backplate: Walnut



Porter Outline Edge, Frontal: Pimento, Backplate: Washed Oak



Porter Outline Extended Channel, Frontal: Porcelain, Backplate: Matching







Doors: Porter Outline White & Carbon Worksurfaces: Silestone Corktown & Silestone Seaport Outline handle: Channel with matching backplate & Extended Channel with Walnut backplate





OUTLINE To explore the full Outline collection see page 124



Alpina Timber Veneer Collection

Alpina's natural beauty pairs perfectly with our simplistic, contemporary handles. This made-to-measure collection comes in six unique, embossed finishes and can be designed to create a setting truly unique to you.







NATURAL OAK

DEEP OAK

BURNT ASH



SMOKED LARCH



MID OAK



SMOKED OAK











Doors: Unity Indigo Blue Supermatt Worksurface: Strata Quartz Kemble Concrete Handles: Knurled Matt Black Knob (K1117.32.MB)





Doors: Unity Natural Oak Montane & Supermatt Light Grey Worksurface: Strata Granite Super White Eclipse Handles: Fairfield Reeded Timber Trim Handle (H1185.160.OA) & Soho Dove Grey Trim Handle (H1131.250.DV)

And a second

254

1 faile and and a state of the state of the










Unity offers a versatile range of colours and finishes. Select from over 50 ultra-contemporary shades across lustrous high gloss, smooth supermatt, gloss metallic, feature concrete and woodgrain finishes. You even have the choice of door edge: go with a two-tone 3D glass effect or matching edges for a seamless look.

COLOUR COLLECTION





SUPERMATT FINISHES



GLOSS FINISHES



GLOSS METALLIC FINISHES



NEW

(D) SCAN ME

unity.pws.co.uk

VISUALISE YOUR NEW UNITY KITCHEN

Explore all of our Unity options by using our NEW configurator. Here you can mix and match finishes and create your perfect kitchen.



EDGE OPTIONS UNITY made-to-measure is available in 2 edge options.



Two-tone 3D glass effect edging is available in gloss finishes only.

LUXE INDUSTRIAL COLLECTION





Metallic colours have a directional finish as indicated by arrows on the protective film. Arrows should all face in the same direction when fitting. Drilling must be specified left or right hand with metallic doors.

OXIDIZED ANTHRACITE

HAYWARD

STONE COLLECTION

MARBLE FINISHES



STATUARIO PIETRA

MARQUINA

WOODGRAIN COLLECTION



NATURAL OAK TOBACCO OAK BLACK OAK LINEAR LINEAR LINEAR

RUSTIC WOODGRAIN

MONTANE



TOBACCO OAK MONTANE

LINCOLN WALNUT

WHITE HALIFAX OAK

LINEAR WOODGRAIN













WASHED WALNUT MONTANE



BRUSHED ANTHRACITE (Features a graphite reverse

CONCRETE FINISHES





TRELLICK BANHAM CONCRETE CONCRETE

NATURAL WOODGRAIN - Matching edge only.



NATURAL DAVOS OAK



GREY BARDOLINO



NATURAL HALIFAX OAK



BROWN ORLEANS OAK



SEPIA GLADSTONE OAK



SHADOW BLACK

Doors: Whitefield Dove Grey Matt & Graphite Super Matt **Worksurfaces:** Strata Quartz Pietra Cloud >

8

The local division in which the local division in the local divisi

40 U - E

Commit Rommer States

Stanhope Modern Collection

Featuring the simple Whitfield slab or the integrated handle design of Acomb, the Stanhope collection offers stylish and sleek modern kitchens in a choice of colours and finishes at an affordable price point.

DOOR STYLES

DOORS	IILLS						
WHITFIELD	ACOMB						
NEUTRALS							
		SUPER MATT					
PORCELAIN	DOVE GREY	CASHMERE	TAUPE GREY	PEBBLE			
GREYS							
	SUPER MATT	SUPER MATT					
STONE GREY	DUST GREY	GRAPHITE	MATT BLACK				
GREENS	5	BLUES					
		SUPER MATT		SUPER MATT			
SAGE	THORPE GREEN	BLUE CANVAS	COLONIAL BLUE	INDIGO			
GLOSS - Not Available in Acomb or Angled Doors							
WHITE	CREAM	DOVE GREY	CASHMERE	DUST GREY			
WOODGRAIN EFFECT							
WHITE	CREAM	GREY	MUSSEL	CASHMERE			



Worksurfaces: Strata Quartz Brilliant White & Strata Granite Sinuous White

the second with the second of the second second with the second second second second second second second second

Glazed Doors

Our glazed doors are perfect for creating a statement piece in an ultra-modern setting. Alternatively, our fluted design offers just a partial view into the cabinet.





BLACK GLAZED

FLUTED GLAZED



Door: Fluted Glazed

Glazed Doors | 113

Shaker door collection



BELSAY SMOOTH



CLARENDON

CRATHORNE





FITZROY



HUNTON



MILBOURNE



MORNINGTON BEADED



MORNINGTON SHAKER





P

Available in MATT ONLY painted colours

CHARCOAL

GRAPHITE



Painted colours also available. See colour palette on PAGE 120

BLUE



Available as a 'true handleless' kitchen with a stylish rail trim.



Indicates that the door family is also available in bespoke sizes



Door family is also OUTLINE available in Outline. See details on PAGE 124



This symbol highlights that a range is available in made-to-measure sizes

Modern door collection





REMO



FEATURE GLAZED DOORS



ALPINA TIMBER VENEER COLLECTION



STANHOPE MODERN COLLECTION





EXPLORE THE WEALTH OF OUTLINE OPTIONS AVAILABLE

by using our Configurator online

With over 2,500 combinations, this handy tool is the easiest way to explore our collection of door styles, colours and backplate options.

Share your finished creation with your kitchen designer who will be able to continue you on your journey to your dream kitchen.

Discover all the possibilities today www.outlinekitchens.co.uk







Painted colours also available. See colour palette on PAGE 120

Available as a 'true handleless' kitchen with a stylish rail trim.



Indicates that the door family is also available in bespoke sizes





Door family is also OUTLINE available in Outline. See details on PAGE 124


> This symbol highlights that a range is available in made-to-measure sizes

Stanhope

STANHOPE CLASSIC



LANGLEY One piece shaker Shaker with Ovolo detail



RENWICK BRAMPTON One piece narrow shaker V-groove shaker

STANHOPE MODERN



 \bigcirc

Handleless

Integrated handle Sauare slab Not available in Gloss

NEUTRALS





GLOSS - Not Available in Acomb or Angled Doors



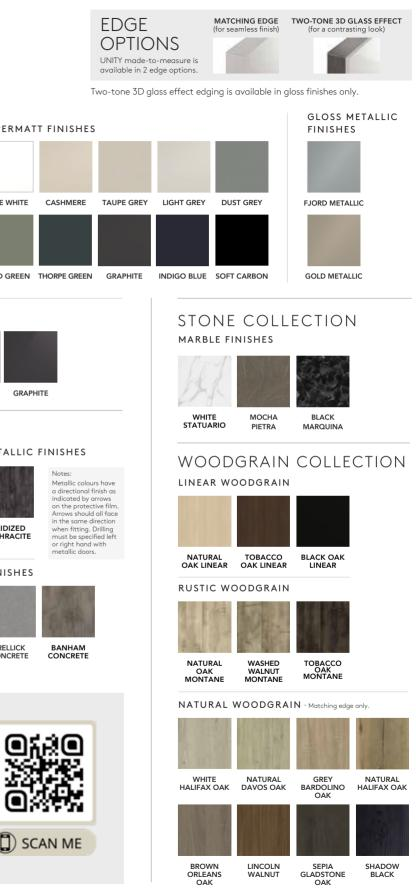
WOODGRAIN EFFECT







	LLIC IIIII3	ANODISED	
BRONZE	LUXE STEEL METALLIC	LUXE ANTHRACITE METALLIC	OXIDIZED BRONZE
SHED 1	METALLIC	FINISHES	CONCRETE
6	ø	an a	1000
JSHED MPAGNE	BRUSHED BRONZE	BRUSHED ANTHRACITE	HAYWARD
atures a	(Features a	(Features a	



Painted colour palette



Wherever you see our painted colours symbol, your kitchen can be painted in your choice of 35 shades. Opt for a unified colour scheme, or embrace the freedom of a more eclectic statement.

NEUTRALS















WARM NEUTRALS







SAGE OLIVE BAY GREEN REGIMENT REGENTS GREEN COPSE GREEN

OLIVE GREENS



CHARCOAL



NOTE: Whilst every effort has been made to accurately represent painted colours, actual product colours may vary slightly from colours shown in this brochure.

If opting for a dark kitchen, it is worth noting that darker shades can show up fingerprint marks more easily than lighter finishes, however these are easily removed with a soft microfibre anti-scratch cloth.

122 | Painted colour palette



INK BLUES



IVES BLUE





INKWELL



A unique, bespoke integrated handle collection full of character and charm, Outline allows you to create a kitchen environment as individual as you are.



CHOOSE FROM FOUR BEAUTIFULLY FORMED HANDLE OPTIONS



The timeless, circular shape of Portal offers an elegant and soft handle choice, that works particularly well when paired with a modern door range. Portal's distinctive round backplate, captures an eclectic and retro feel.

Available on Porter & Fitzroy.



ÉDGE____

Subtly sculpted into the perimeter of the door, Edge offers a refined and considered handle that is equally suited to modern or traditional settings. It's beautifully curved corners soften the overall design, whilst adding depth and interest.

Available on Porter, Hunton, Fitzroy, Crathorne, Mornington Beaded & Mornington Shaker.



CHANNEL

The linear appearance and striking rectangular backplate of Channel offers a contemporary and reserved handle with a subtle emphasis towards flow and movement, synonymous with a seamlessly sleek design.

Available on Porter.




EXTENDED

A natural evolution of Channel, Extended Channel's bold, geometric shape creates a beautifully sleek, ultra-modern appearance for a functional yet adventurous handle, perfectly suited to the modern-day homeowner.

Available on Porter.



PAIR ANY OF THESE VERY DIFFERENT HANDLE CHOICES WITH AN ARRAY OF DISTINCTIVE BACKPLATES



METALLIC





EXPLORE THE WEALTH OF DESIGN OPTIONS AVAILABLE BY USING OUR OUTLINE CONFIGURATOR ONLINE.

/ Handla She

1.000

d Backshele French

88

4

٥

CHOOSE FROM 10 COMBINATIONS

	PORTAL		CHANNEL	EXTENDED [CHANNEL]
PORTER	<i>✓</i>	1	 Image: A second s	1
FITZROY	<i>✓</i>	1	-	-
HUNTON	-	1	-	-
CRATHORNE	-	1	-	-
MORNINGTON SHAKER	-	<i>✓</i>	-	-
MORNINGTON BEADED	-	1	-	-

With over 2,500 combinations, this handy tool is the easiest way to explore our collection of door styles, colours and backplate options.

Share your finished creation with your kitchen designer who will be able to continue you on your journey to your dream kitchen.





Discover all the possibilities today

www.outlinekitchens.co.uk

BEAUTIFUL

TANDEM

1 mm

LARDER STORAGE View the entire cabinet contents in one movement.

150MM BASE UNIT PULL-OUT Making even the slimmest spaces

INIT DUT en the

CORNER STORAGE

Uniquely engineered for crockery, pots & pans. 300MM BASE UNIT PULL-OUT

SHELVING

WALL

STORAGE

Make cabinet contents easy to see & reach.

Designing a great kitchen is a complicated task with many things to take into consideration. Storage is often overlooked, but the inside of your cabinets is as important as your door and drawer fronts. To discover how careful planning can make the most of your kitchen design, ask your retailer for a copy of our Beautiful on the Inside magazine.

KESSEBÖHMER

Gollinucci DESIGNED FOR EVERY DAY





CHOOSE YOUR LOOK

Including clever storage isn't just about the functional benefits, matching the look to suit your doors & worksurfaces means you're not just making your kitchen more user friendly and easier to work in, you're making it *beautiful on the inside*.

Wire Bases

Even price sensitive designs can include clever storage when wire based products are selected. While still benefiting from world leading Kesseböhmer product quality, wire based trays keep the cost down without compromising on the functional benefits.



SILVER CLASSIC - Powder coated wire tray

Chrome Arena

Boasting anti-slip solid bases, chrome products typically lend themselves to classic kitchen designs, and with a choice of round or flat gallery rails you can create a look to perfectly complement your kitchen design.




CHROME ARENA - Chrome plated rail - Anti-slip grey base



CHROME STYLE - Chrome plated band - Anti-slip grey base

Anthracite

In modern kitchens many people select a darker colourway for their internal storage, and our new solid sided "Pure" range means storage trays perfectly tone in with modern drawer units.



ANTHRACITE STYLE - Powder coated anthracite band - Anti-slip anthracite base



ARENA PURE - Anthracite powder coated profiles - Anti-slip anthracite base

Larder storage

From unpacking shopping to preparing meals, our range of larder solutions don't just speed up the chores and make jobs in the kitchen simple, they also ensure all your groceries are easier to see and reach, so food waste is dramatically reduced.

Which Larder do I need?

The Dispensa

Typically used in slimmer larder units, the Dispensa larder allows complete access and visibility to the entire contents of the cabinet in one movement, and Kesseböhmer's market leading quality ensures that even when fully loaded with 100kg of groceries, the unit moves smoothly with minimal effort.

The Tandem Side

Even when planning on a budget, you can still enjoy the functional benefits of clever storage. The Tandem Side shelving system means you'll double the access and visibility of each part of your wide larder by splitting each level in two. What's more, clever German engineering means that the weight of the groceries on the door shelf is transferred back in the cabinet, so hinges aren't put under stress and your door wont move over time.

The Tandem Solo

Simply open the door and the entire content of the cabinet is effortlessly pulled forward towards you.

The Convoy

SOFT

The last word in luxury, our Convoy range is available with glass and wooden shelving elements giving a premium aesthetic to your internals.

KESSEBÖHMER

ANTI-SLIP RANSIBRACE ADJUSTABLE TRANSIBRACE



Dispensa Larder with Arena Pure Anthracite shelves.



Tandem Side with Arena Style shelves



Tandem Solo with Chrome Arena Shelves



Convoy Premio in Anthracite with optional wooden elements



Corner Storage

Planning an L or U shaped kitchen can mean wasted space in corner cabinets. The Kesseböhmer LeMans is the world's best-selling kitchen storage product, and with an impressive 25kg weight capacity per shelf it's perfect for easy storage and access of heavy plates, crockery, pots and pans.





Wall storage

Whilst wall cabinets can provide extra space for storage, higher sections are often left inaccessible for many. The iMove provides easy access to upper shelves, without compromising on aesthetics.





Chrome LeMans with Arena Style Trays



Anthracite LeMans with Arena Style Trays



The Moveboard provides an entry level alternative to the LeMans for value driven kitchens

Bespoke Shelving

Open and broken plan living continues to be a trend; using shelving instead of cabinetry can make spaces feel larger, without compromising on storage space.

Base Units

Slim base units don't always typically suit traditional drawers. Kesseböhmer base pull-outs provide instant visibility and access to all areas of a base unit in one movement; perfect for maximising useable cabinet space.





iMove shown in Anthracite & Oak Effect shelves



Kesseböhmer's YouK storage system can be designed to fill different height, widths & depths to complement or replace traditional cabinetry





Even a 150mm space can provide a surprising amount of storage for groceries

Drawer inserts

We have developed a comprehensive range of modular elements for deep & shallow drawers; no matter how wide your drawer units are, cutlery inserts are available with a variety of additional optional components to organise everything from knives and spices, to cling film and crockery!

Oak drawer inserts



Ask your retailer for a copy of our Beautiful on the Inside for more ideas and inspiration.

Foil/Film Dispenser

Knife Block

Spice Holder

Cross Divider

Waste & recycling

Waste management and recycling has never been more important. When planning your new kitchen, be sure to carefully consider where & how waste food and empty packaging will be stored.

Base mounted

Housed behind hinged doors typically in slimmer cabinets, these bins can be easily pulled out with the lid remaining in place.

Door mounted

For maximum convenience and capacity, bins can be mounted to the rear of doors. The range includes a soft close as standard, is available in light or dark grey, and is available with the option of fixed or removable lids.



Pull-out solutions are a cost effective way to keep your kitchen free from unsightly free-standing bins.



Your kitchen designer will be able to advise on the best place to locate your internal bin.

Plastic drawer inserts

If your kitchen plan doesn't suit oak, then we also offer a wide-range of high quality scratch resistant inserts with modular accessories.







Wooden Chopping Board





Foil/Film Dispenser



Drawer mounted solutions

Half height deep drawer units can provide a deceptive amount of space for both recycling and food waste; widths of up to 1000mm can hold up to 58l in multiple compartments.



The 9XL Waste Bin series is increasingly popular in modern kitchen designs

Handles

Although small, handles play a big part in determining your overall kitchen look. Whether strong and structured, simple and contemporary, elegant and characterful, or full of exciting texture, our extensive handle collection offers something for every style and taste.

03.

Here is just a small selection to inspire your kitchen design. Speak to your retailer to discover even more handle options.



04.

02.

05.





01. Stainless Steel Effect 02. Chrome 03. Nickel 04. Pewter & Cast Iron 05. Knurled



9.





Helping you make the perfect choice

Choosing the right kitchen handles can really help to add your own personality and flair into your design - whether you choose one style or mix it up with several! Of course, your retailer is there to help you make a stunning choice which will perfectly complement your kitchen, and create a striking finish in your space.

Ask your retailer for a copy of our Handle Collection brochure for more ideas and inspiration.

136 | Handles

07.

10.

08.







06. Black 07. Warm Metallics 08. Antique 09. Colour 10. Material



Handleless trims

Our collection of 'true handleless' kitchens feature an ultra-modern, linear, handleless trim. This smart rail system sits neatly between the door and cabinet to create a void that enables you to reach in and easily open the cupboard.

This simple yet effective system not only functions seamlessly, but can also completely transform the overall look and feel of your kitchen when applied in any of our striking colours and finishes - creating an eye-catching design that is all about clean, uninterrupted lines.

We offer five unique handleless trim finishes for you to choose from. Whether you opt to pair your trim with matching doors to create a seamless, continuous look, or combine it with contrasting colours for a bold, individual style, our handleless trim can create a truly distinctive kitchen with a personal touch.

Aluminium

Champagne

Metallic Copper

Matt Graphite







Metallic Brass



For use with any of our 'true handleless' ranges including Crathorne and Hunton, our handleless Shaker options, Porter, our best-selling slab door, Unity madeto-measure ranges, and our premium, highly textured, Alpina veneer doors.

Ask your retailer for more ideas and inspiration.

Lighting

Lighting is no longer just a kitchen accessory, it's a necessity. Creating a tailored lighting plan in the early stages of your kitchen design, will not only make your space feel lighter and brighter, but it can add that all important wow-factor. Don't worry, your designer is there to help you to make those all important lighting choices - but here are some of the key design elements to consider.



What do I need and where?

In selecting the most appropriate lighting for the various tasks being carried out in your kitchen, a good place to start is considering these three key lighting environments – Task, Mood and Convenience.



Task Lighting

Task lighting provides effective light to undertake everyday activities such as food preparation. Perfectly positioned, task lighting makes the kitchen an efficient working space.



Convenience Lighting

Convenience lighting has a more specific purpose. It is directional and intended to be focused towards a specific area or to be used for a particular job in drawers or in cabinets.



Mood Lighting

Also referred to as feature, decorative or accent lighting, mood lighting is used to add dimension and depth to the room in order to create atmosphere and provide personality.

Worksurfaces

Selecting the right worksurfaces is essential for creating a kitchen that not only looks great but also suits your lifestyle.

Our beautiful collection of worksurfaces offers something for every home in a wide variety of materials, patterns, shapes and finishes.

Here you'll find a small selection of worksurfaces to help inspire you. Don't forget to ask your retailer for your copy of our worksurfaces brochure, to experience our extensive collection at your leisure.



02.

05.








06.

03.



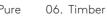
- 01. White Pure, Feature & Abstract
- 02. White Dappled & Reflections
- 03. Neutral Crystallised, Dappled & Pure





04. Grey Pure, Crystallised, Dappled & Veined

05. Black





Helping you make the perfect choice

Your worksurface is a big port of your overall kitchen look, but also needs to stand up to the rigours of daily life.

Whether you choose granite, quartz, timber, acrylic or an ultra compact material - or even mix up your materials for a really personalised look - your retailer is there to help you choose a worksurface that not only complements your dream kitchen, but your lifestyle too.

Ask your retailer for your copy of our Worksurfaces Collection brochure.

Sinks

Receiving consistent everyday use, your sink needs to meet the requirements of your daily home life, whilst complementing and enhancing your overall style.



Sink: Alveus, Monarch Bronze Kombino 50 & 10 sinks | Worksurface: Strata Quartz Rosa Astratto

As part of our Alveus Sinks Collection, you have three beautiful ranges to choose from to achieve your desired look and functionality.

Stainless Steel Collection

Designed with premium grade Stainless Steel that's 100% recyclable, this collection provides strength and longevity, with a resistance to high temperatures, rapid temperature changes, impacts and chemical influences.



Granital Collection

Formulated from high quality quartz bound by a premium binding agent, our Granital sinks and taps provide strength and durability, as well as an impressive resistance to temperature shocks.



Monarch Collection

Thanks to a world leading PVD Treatment, the Monarch Collection boasts increased scratch resistance and is available in a striking Anthracite, Bronze, Copper or Gold finish.



Taps

With daily handling, your tap is an essential element of your kitchen, not only visually as part of the overall design, but practically as it needs to meet the demands of day-to-day use.



The first step to choosing your ideal kitchen tap is to decide which of our 3 distinct styles best suits your preferences in terms of look and functionality.

SINGLE LEVER TAP

This traditional style conveys sleek lines with a single handle lever. Available in an extensive range of premium finishes, including Gold and Bronze for an opulent look.



DUAL LEVER TAP

With the added functionality of two handles, dual lever taps offer a more structured design for your kitchen sink. In addition to this, you can explore more elaborate and stylised looks within this category.



SEMI-PRO TAP

Offering maximum flexibility, these multifunctional taps can also provide 360° movement for ultimate practicality and convenience, whilst showcasing a truly unique and modern look.



Bedrooms & Home Office

Are you dreaming of a beautiful bedroom where you can unwind at the end of a long day? Would you like a home office that seamlessly balances design and function?

Whatever your space, style or specific requirements, our ranges can combine strong looks with impressive functionality to transform other rooms in your home.

Request a copy of our Bedrooms and Home Office brochure from your retailer today.

Doors: Belsay

Textured Woodgrain Effect: Dove Grey Handle: Didsbury T-Bar (H1158.72.MB) & Didsbury Knurled (H1140.192.MB) from the Black Collection Doors: Hunton Smooth Painted Finish: Charcoal Handle: Gales Bar (H1169.160.SB) from the Metallics Collection Worktop: Strata Quartz White Venato 30mm





kitchenbook

Colour Reproduction

We take great care in the photography of products illustrated. Due to variables between photographic and print processes, colours and shades may vary from the actual product supplied.

Copyright Notice

Photographs and images supplied or made available by PWS are copyright works. All rights in them are reserved whether arising under the national laws of any country, any international treaty or convention, or in any other way. The copyright and all other rights in such photographs and images are owned by PWS Distributors Limited. The photographs and images may not be used, reproduced, transmitted, stored in any form or by any means without the prior written permission of PWS Distributors Limited, except as permitted by any law and then only to the extent strictly permitted by such law. PWS Distributors Limited asserts all its rights in or relating to such photographs and images and the copyright in them to the fullest extent possible in all parts of the world. (c) PWS Distributors Limited.



This publication is printed on materials from well-managed forests and is a paper for which the production and distribution has been carbon balanced by The World Land Trust.



83 4.

> Doors: Unity Natural Oak Linear & Supermatt Reed Green Worksurface: Silestone Eternal Calacatta Gold Handles: Thorne Matt Black D Handle (H540.188.MB)

November 2023 Edition



Modern and Shaker kitchens.

CALL AL THE

1017

196 We

STRATE ZA